

Order No.: 59MX2CD000WA | GTIN (EAN): 4058352605998

Product description: Sil21sens,PIR-sens,SI





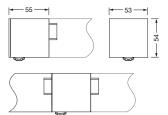


Silica® 21sensor PC3, slave, central control - connection to lighting or building management, dimmable, installation arrangement: single/continuous arrangement, installation type: slip-in mounting, installation location: to the Silica® 21 luminaire, of extruded aluminium section, protection rating (complete): IP20, insulation class (complete): insulation class I (protective earthing), certification: CE, 1 x PIR movement sensor, 1 x light sensor, packaging unit: 1 piece

IP 20 ⊕ (∈

Wt. (kg): 0.2

GTIN (EAN): 4058352605998





Order No.: 59MX2CD000WA | GTIN (EAN): 4058352605998

Detailed technical description: Sil21sens,PIR-sens,SI



Key data

- System family: Siteco Connect 11, SITECO Connect 21B, SITECO Connect 21H, SITECO Connect 31 Office
- Product type: sensor
 Product name: Silica® 21
 Order No.: 59MX2CD000WA

Lighting technology | Lamps | Control gear

Component 1

Operating device:

- Control: DALI 2, dimmable

Certificates, Standards

- Protection rating: IP20
- Insulation class: insulation class I (protective earthing)
- Temperature range (operation):
 0..+40°C
- Certification, designation: CE

Material, Colour

- housing: extruded aluminium section, anodised, traffic white (RAL 9016), for luminaires with darklight reflector
- Colour specification: traffic white (RAL 9016)

Mounting

- Mounting method, mounting location: slip-in mounting, to the Silica® 21 luminaire
- Mounting height: 2.5..5m
- Arrangement: single/continuous arrangement
- Supplement: for surface-mounted luminaires, for pendant luminaires

Dimensions, Weight

Length: 55mmWidth: 53mmHeight: 54mmWeight: 0.2kg

Inputs

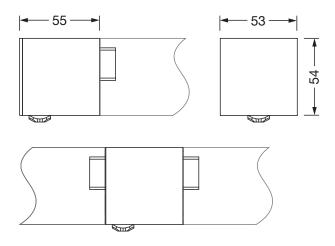
1x PIR movement sensor

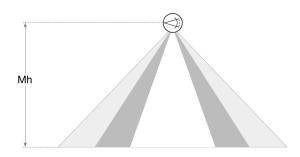
- Connection: PIR sensor (passiveinfrared)
- Detection range: tangential max. 4x5m
- Detection range: max. 2x 2m
- Feature: square detection area

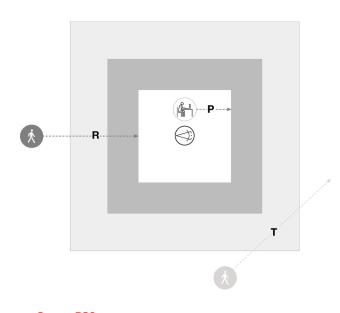


Order No.: 59MX2CD000WA | GTIN (EAN): 4058352605998

Dimensions: Sil21sens,PIR-sens,SI







Sensor PS3

Mh	R	Т	P
2.8m	4x4m	ca. 4x5m	ca. 2x2m

It is mandatory that the assembly instructions must be observed when planning and installing the electrical installation (to be found at www.siteco.com)
Tolerances related to thermal, electrical and photometric data according to IEC 62722
Issued 17.07.2025 - Modifications and errors subject to change - Ensure that you always use the latest version -