

Product description: TL13,51600lm840,StepDIM,TSG

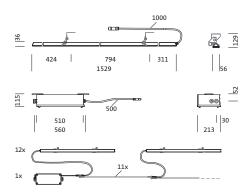


TL 13, tunnel luminaire, primary optical cover: cover panel, of toughened safety glass, light emission: direct distribution, primary light characteristic: symmetric, installation type: surface-mounted, connection on control gear side, LED, Mid Power LED, rated luminous flux: 51.600lm, luminous efficacy: 188lm/W, light colour: 840, colour temperature: 4000K, control gear: 10StepDIM, with connection cable with system connection, mains connection: 220..240V, AC, 50/60Hz, connection cable pre-assembled, cable length: 1m, wiring characteristics: FE05B/CPR class B2ca s1a-d1-a1, rated input power: 275W, connection on mains side,6-pole, max. 10mm² (5G+1), with terminal, luminaire housing, of stainless steel 1.4404 (AISI316), etched and passivated, length: 1.529mm, width: 56mm, height: 36mm, e-box, of stainless steel 1.4404 (AISI316), etched and passivated, length: 510mm, width: 213mm, height: 112mm, protection rating (complete): IP66, certification: CE, packaging unit: set of 12

IP 66 (€

Lamps: LED Wt. (kg): 30.1

GTIN (EAN): 4058352385302





Detailed technical description: TL13,51600lm840,StepDIM,TSG



Key data

- Product type: tunnel luminaire

- Product name: TL 13

- Order No.: 5WM25C802XN2

Lighting technology | Lamps | Control gear

Component 1

Lighting technology:

- Cover: cover panel
- Symmetry: symmetric distribution
- Light emission: direct distribution

Lamps:

 Supplement: minimum bending radius: cable diameter x 10

Operating device:

- Control gear: ECG dimmable
- Control: 10StepDIM

Component 2

Component 3

Certificates, Standards

- Protection rating: IP66
- Certification, designation: CE

Material, Colour

- luminaire housing: stainless steel 1.4404 (AISI316), etched and passivated
- Quantity: 12 piece
- e-box: stainless steel 1.4404 (AISI316), etched and passivated
- Quantity: 1 piece
- Cover: cover panel of toughened safety glass

Mounting

 Mounting method, mounting location: surface-mounted, to supporting structure, to the ceiling

Electrical connection

- Connection: connection cable with system connection
- Nominal voltage: 220..240V, 50/60Hz, AC
- Connection cable: pre-assembled, L= 1m

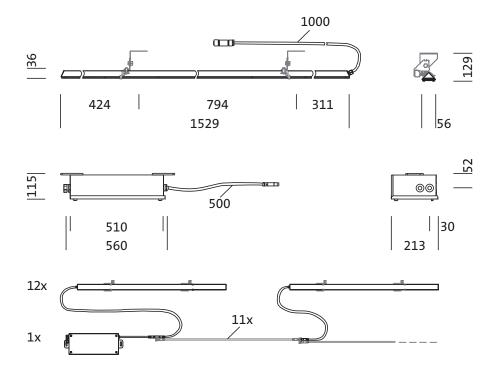
Dimensions, Weight

Length: 1529mmWidth: 56mmHeight: 36mmWeight: 30.1kg

It is mandatory that the assembly instructions must be observed when planning and installing the electrical installation (to be found at www.siteco.com)
Tolerances related to thermal, electrical and photometric data according to IEC 62722
Issued 09.04.2025 - Modifications and errors subject to change - Ensure that you always use the latest version -



Dimensions: TL13,51600lm840,StepDIM,TSG

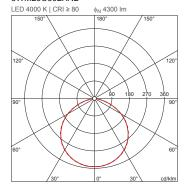




Planning data: TL13,51600lm840,StepDIM,TSG

5WM25C802XN2: 1x LED

4058352385302 5WM25C802XN2



C 0/180

C 90/270