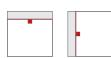
# ѕітесо

### Order No.: 51LP327KM20AE | GTIN (EAN): 4058352704998 Product description: SIU41E,2000lm8mc,0/1,PC,sr

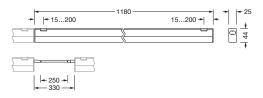




Siluette® 41-E, batten luminaire, primary optical cover: cover, of PC, frosted, light emission: direct distribution, primary light characteristic: symmetric, installation type: surface-mounted, LED, rated luminous flux: 2.000lm, luminous efficacy: 125lm/W, light colour: 830/840/850, colour temperature: 3000/4000/5000K, control gear: ON/OFF, with system connector: socket, mains connection: 220..240V, AC, 50/60Hz, rated input power: 16W, housing, of aluminium, silver, length: 1.180mm, width: 25mm, height: 44mm, end cap, of PC, white, protection rating (complete): IP20, insulation class (complete): insulation class II (safety insulation), certification: CE, permissible operating ambient temperature: -20..+40°C, packaging unit: 1 piece

IP 20 🗌 🤆

Lamps:	LED
Wt. (kg):	0.5
GTIN (EAN):	4058352704998



It is mandatory that the assembly instructions must be observed when planning and installing the electrical installation (to be found at www.siteco.com) Tolerances related to thermal, electrical and photometric data according to IEC 62722 Issued 09.04.2025 - Modifications and errors subject to change - Ensure that you always use the latest version -

# ѕітесо

## Order No.: 51LP327KM20AE | GTIN (EAN): 4058352704998 Detailed technical description: SIU41E,2000Im8mc,0/1,PC,sr



#### Key data

- Product type: batten luminaire
- Product name: Siluette® 41-E
- Order No.: 51LP327KM20AE

# Lighting technology | Lamps | Control gear

#### **Component 1**

#### Lighting technology:

- Cover: cover, frosted
- Beam angle: diffuse distribution
- Symmetry: symmetric
- Light emission: direct distribution

#### Lamps:

- Lamps: with LED
- Rated luminous flux: 2000lm
- Luminous efficacy: 125lm/W
- Colour temperature: 3000/4000/5000K
- Colour rendering index: CRI > 80
- Light colour: 830/840/850
- SDCM (Standard Deviation of Colour Matching): MacAdam ≤ 5 SDCM (initial)
- Rated input power: 16W

#### **Operating device:**

- Control gear: ECG
- Control: ON/OFF

#### **Certificates, Standards**

- Protection rating: IP20
  Insulation class: insulation class II
  - (safety insulation)
- Temperature range (operation): -20..+40°C
- Certification, designation: CE

#### Material, Colour

- housing: aluminium, silver
- Colour specification: silver
- end cap: PC, white
- Colour specification: white
- Cover: cover of PC

#### Mounting

- Mounting method, mounting location: surface-mounted
- Arrangement: single/continuous
  - arrangement

### Electrical connection

- Connection: system connector: socket
- Nominal voltage: 220..240V, 50/60Hz, AC

#### **Dimensions, Weight**

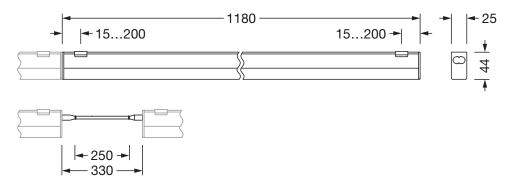
- Length: 1180mm
- Width: 25mm
- Height: 44mm
- Weight: 0.5kg

#### Service life

 Rated service life: 50000h (L80/B50) at AT = 25°C



# **Order No.:** 51LP327KM20AE | **GTIN (EAN):** 4058352704998 **Dimensions:** SIU41E,2000Im8mc,0/1,PC,sr



It is mandatory that the assembly instructions must be observed when planning and installing the electrical installation (to be found at www.siteco.com) Tolerances related to thermal, electrical and photometric data according to IEC 62722 Issued 09.04.2025 - Modifications and errors subject to change - Ensure that you always use the latest version -